### Citi Global Wealth

Investments





April 5, 2023

# **EMEA Strategy**

**Guillaume Menuet** Head, EMEA Investment Strategy and Economics

Judiyah Amirthanathar EMEA Investment Strategy

# Better macro, but bank worries resurface SUMMARY

- Energy picture continues to improve towards the end of the heating season Limited upside risks to natural gas prices despite growing confidence that the path for economic activity in Europe has improved.
- Upside surprise in activity data suggests recession will be avoided in 2023 composite PMI levels in 1Q-23 are consistent with real GDP growth around the 2% annualized mark. We lift our EU 2023 GDP growth forecast from 0.1% to 0.8%.
- Recovery in demand forecasts stalls and credit creation grinds to a halt Further gains in demand forecasts would be a necessary condition for businesses to turn more optimistic about their capex and hiring plans. Tighter bank lending standards are likely to result in a net decline in the flow of loans to the private sector.
- Euro area inflation falls to 13-month low but core rises to a record high HICP fell to 6.9% YY in March from 8.5% YY in February, but core climbed to 5.0% YY from 4.8% YY, respectively. Central banks are likely to slow down the pace of rate hikes.
- UK: Skirting recession while inflation struggles to fall Although the UK economy remains 0.6% smaller than its pre-pandemic level, there are signs of improvement. We also raise the UK 2023 GDP growth forecast from -0.5% to +0.2% but worry that the Bank of England might have to keep interest rates stable for longer.
- **European equity strategy** Year-to-date European equities are continuing to outperform most developed markets when measured in both local currency and dollar.
- Fundamentals remain strong for the European Financials sector For 2023, consensus EPS expectations have been revised upwards meaningfully to around 30.3% YY for European financials up from 14.3% YY in December 2022.
- On balance, European banks' commercial real estate (CRE) exposure looks manageable, averaging 6.4% as a percentage of total loans. Even if non-performing loans (NPLs) were to increase from record lows and affect regional banking markets where the CRE exposure as a percentage of total loans is high, we believe that the MSCI European Banking index will not be strongly affected.
- Absolute valuations for EU financials and banks sectors have significantly de-rated over the past month in response to growing concerns about financial institutions on both sides of the Atlantic. Despite the current cheapness, we do not think that these are compelling entry points. Given the volatility and uncertainty surrounding financial sector names and in particular banks we would rather stay cautious as sentiment remain fragile.

## Better macro, but bank worries resurface

The month of March has been marked by a resurgence of some banking sector woes, prompting a repricing of the expected path of central bank tightening in the face of growing financial stability concerns. In recent week, data has on balance continued to surprise to the upside, suggesting that recession should be avoided, while inflation pressures are beginning to ease.

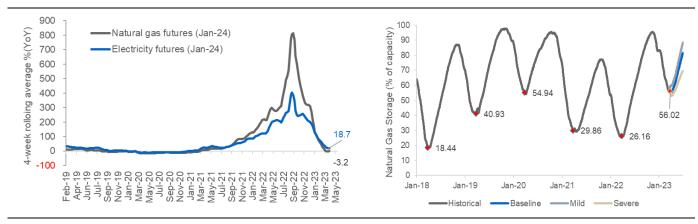
Year-to-date European equities are continuing to outperform most developed markets when measured in both local currency and dollar. Against a backdrop of positive data surprises, the euro strengthened versus the dollar and was relatively stable against the pound and Swiss Franc. Despite some fragilities in some parts of the global banking system, we do not believe that systemic risk will arise in the European banking system.

#### Energy picture continues to improve towards the end of the heating season

Sunday's announcement by OPEC+ of a 1.6million barrel per day (bpd) cut to production in the face of weaker demand is bad news for the global economy as it will create more inflationary risks at a time when global central banks are fighting hard to be compliant with their price stability mandates. Brent crude futures rose by more than 5% to around US\$84.5 on Monday 3 April. If higher oil prices were to persist, demand and corporate profits are likely to be negatively affected, adding to some of the downside risks in terms of global economic activity.

During the first quarter, confidence about the likely path of European economic activity has improved thanks to continued declines in the price of electricity and natural gas. In the four weeks to the end of March, electricity futures for January 2024 were 3.2% lower than a year earlier, while natural gas futures were up 18.7% (**Figure 1**). These dynamics illustrate the progress that has been made by governments since the summer of 2022 to protect businesses and households, while diversifying natural gas supplies to Europe.

Thanks to a relatively mild winter and significant energy savings, Europe is in a much more comfortable position as the heating season draws to a close (**Figure 2**). EU natural gas storage is well above levels experienced in recent years (56% of capacity as of March 26, compared to a five-year average of 34%), suggesting that there should be limited upside risks to natural gas prices unless industrial sector demand were to increase markedly. This is clearly not the signal being conveyed by manufacturing PMIs which fell to a five-month low of 47.3 in March, extending the series of sub-50 prints to nine months.



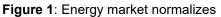


Figure 2: Natural gas storage levels are high already

Source: GIE, Aggregate Gas Storage Inventories and Citi Global Wealth Investments, as of March 28, 2023.

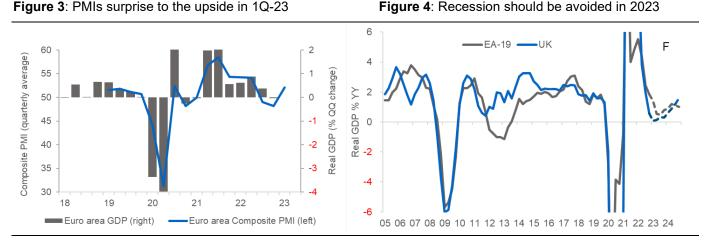
#### Upside surprise in activity data suggest that recession will be avoided in 2023

The euro area flash composite output measure surprised to the upside in March, gaining 2.1 points to a 10-month high of 54.1, a level that has historically been consistent with real GDP growth around the 2% annualised mark (**Figure 3**). After real GDP was unchanged in 4Q-22 according to Eurostat, it seems likely that a euro area recession will be avoided at the start of 2023.

There is now a clear contrast of performance between the globally exposed manufacturing sector, which is held back to some extent by the inventory cycle and still relatively elevated energy prices, and the domestically orientated services sector. Against such a backdrop, we would expect the European Central Bank (ECB) to pay more attention to the performance of services – the largest sector of the economy – given its obvious consequences on wage settlements at a time when unemployment remains close to historical lows.

Periphery countries such as Italy and Spain appear to be performing strongly, more in keeping with France instead of the clear underperformance in Germany. We think that these figures will likely reinforce the ECB's message that the economy is proving resilient to the interest rate hiking cycle, with firms operating in the services sector enjoying a solid period of expansion.

As economic activity most likely grew in the largest EU countries in 1Q-23 and worries about energy scarcity fade into the background, the time is right to add to our forecasts for EU and UK GDP in 2023, lifting the annual averages from 0.1% to 0.8% and from -0.5% to +0.2%, respectively. We no longer believe that real GDP will decline for two consecutive quarters in the first half of 2023. Instead, we estimate that economic activity will be more likely to flat-line or expand marginally in 1H-23 before some modest acceleration in 2H-23. We keep our 2024 GDP forecast unchanged at 1% for both the EU and the UK (**Figure 4**).



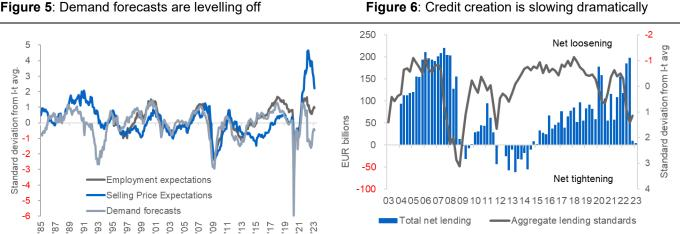
Sources: Haver Analytics, Eurostat, UK Office for National Statistics and Citi Global Wealth Investments, as of April 3, 2023.

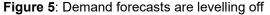
#### Recovery in demand forecasts stalls and credit creation grinds to a halt

While the European Commission survey for March confirmed that the euro area had probably avoided recession in 1Q-23, both the euro area and EU Economic Sentiment Indicators (ESI) lost 0.3 points (pt), falling to three-month lows of 99.3 and 97.4 respectively. The euro area ESI averaged 99.5 in 1Q-23, its highest level since 2Q-22, suggesting that real GDP growth is unlikely to have been negative at the start of 2023.

Three of the five sectors, retail (-1.2pt), industry (-0.6pt) and construction (-0.6pt) recorded some declines in March, while sentiment was largely unchanged in services and for households. Among the largest EU economies, the ESI rose by 2pt in Italy to 104.6, by 0.9pt in the Netherlands to 98.3 and by 0.7pt in France to 98.0. In Germany (-0.1pt to 97.9), Spain (+0.1pt to 99.7) and Poland (+0.3pt to 90.3), the ESI was essentially stable.

Importantly, the recovery in demand forecasts has stalled in the last two months, with the index now treading water around 0.5 standard deviations (SD) below the historical average (Figure 5). Further gains in this measure would be a necessary condition in our view for businesses to turn more optimistic about their capex and hiring plans. Given the likely further tightening in bank lending standards during the second and third quarter of 2023, we struggle to see much more upside in economic sentiment in the short-term, unless there were to be a further sharp decline in selling price expectations (Figure 5), which hit their lowest level in 18 months in March to +2.2SD. Selling-price expectations are now the lowest in industry (+1.2SD), followed by construction (+1.6SD), services (+3.9SD) and retail (+4.8SD). Note that although employment expectations softened marginally in March, at +1.0SD they remain comfortably above their long-term average, suggesting that a marked slowdown in wage growth is unlikely in 2023, which will likely keep core inflation elevated.





Sources: European Commission, European Central Bank and Citi Global Wealth Investments, as of March 28, 2023.

As banks turn less optimistic about the economic outlook, a larger net proportion of banks look set to tighten their lending standards. The consequence will likely be a further reduction in the amount of credit available to the private sector (Figure 6). Total net lending to the euro area private sector by monetary and financial institutions stood at €5bn in the first two months of 2023 combined. This was the smallest amount since 1Q-15.

Lending to households also slowed to 3.2% YY in February from 3.6% YY in January. From a monthly net lending perspective, households continued to borrow, but the three-month net flow of loans stood at €23.1bn, its lowest level since May 2020. For non-financial corporations, net lending contracted by €15bn in the three months to February, reducing the annual growth rate from 6.1% YY in January to 5.7% YY in February. Such a trend does not bode well for hiring or investment decisions in coming months.

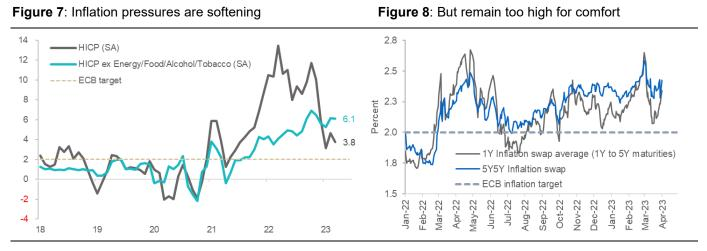
Monetary policy tightening is contributing to the fall in money supply and credit growth rates. A lot of attention will continue to be paid to these dynamics in 2Q-23 to determine if lending standards are being tightened too aggressively. If this were to be the case, one could envisage an earlier end of central bank rate hikes.

#### Euro area inflation falls to 13-month low but core rises to record high

The euro area flash inflation estimate fell to a 13-month low of 6.9% YY in March from 8.5% YY in February. Compared to the 7.1% YY consensus forecast, this downward surprise is further evidence that inflationary pressures are diminishing, helped by the fact that energy inflation has also turned negative to -0.9% YY for the first time since Feb-21. Core inflation, however, rose to a new record high of 5.7% YY, matching consensus expectations, reflecting another increase in services inflation to a new peak of 5.0% YY in March from 4.8% YY in February. Labour market data for the month of February showed that the total number of unemployed in the euro area had fallen by 59k, while the jobless rate remained at all-time low of 6.6% according to Eurostat.

Evidence of diminishing price pressures is becoming more compelling. For instance, German import price inflation (2.8% YY in February) fell below export price inflation (6.6% YY), highlighting the terms-of-trade shock reversal. This will be one the factors that should support the euro and will also contribute with a lag to a likely dampening of import price pressures. Euro area producer price inflation fell to a 19-month low of 13.2% YY in February. With industry selling price expectations continuing to normalise producer prices should quickly fall back into single digit territory and contribute to much lower prints in non-energy industrial goods inflation.

Using seasonally adjusted data from Haver Analytics, and focusing on a short-term frequency, consumer prices are increasing at a rate of 3.8% and core inflation is climbing by 6.1% on a three-month annualised basis in March (**Figure 7**). Such readings are obviously too high for the ECB to take comfort from, and we would expect most Governing Council (GC) members to indicate that further rate hikes would likely be needed to bring down inflation towards the 2% target. Yet, these measures confirm that the peak of the inflation wave is behind us, likely giving the GC some scope to reduce the size of future monetary policy tightening decisions.



Source: Eurostat and Citi Global Wealth Investments, as of March 28, 2023. Indices are unmanaged. An investor cannot invest directly in an index. They are shown for illustrative purposes only and do not represent the performance of any specific investment. Past performance is no guarantee of future results. Real results may vary.

Banking sector worries have been center stage in March. European Central Bank (ECB) President Christine **Lagarde** delivered the <u>keynote speech</u> at "The ECB and Its Watchers XXIII" conference in late March, stressing that the European banking sector is "*resilient, with strong capital and liquidity positions*" while noting that "*in view of recent financial market volatility, we are ready to act and provide liquidity support to the financial system if needed and to preserve the smooth transmission of monetary policy*". At the same time, she reiterated that "*there is no trade-off between price stability and financial stability*," arguing that the ECB stands ready to act to preserve the smooth transmission of monetary policy.

Lagarde nevertheless explained that the ECB is likely to take decisions on interest rates on a meeting-by-meeting basis. While indicating that the future monetary policy path will depend on **i**) staff inflation projections, **ii**) the dynamics of underlying (core) inflation (and those of wages), **iii)** monetary policy transmission, President Lagarde was clear that more restrictive credit conditions are part of the mechanism to rein in excessive price pressures.

Despite high uncertainty about the impact of the banking turmoil on financial institution's lending behaviour, we think that most GC members agree that core inflation remains too high. Furthermore, the inflation swaps market suggests that the ECB has done enough to regain control of inflation in the medium term (**Figure 8**).

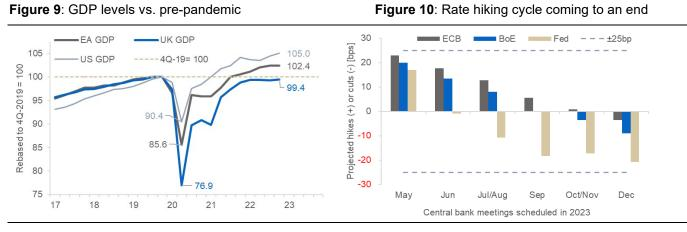
April PMI reports, with the final estimates to be released on the morning of the 4 May ECB monetary policy meeting, will be crucial to determine the size of the next hike. On 2 May, the ECB will also release its April bank lending survey giving a clearer picture of the quantity, prices and conditions of loans make to the economy in 1Q-23 and

expectations for 2Q-23. We continue to think that two more 25 basis point (bp) rate hikes are likely to be delivered at the 4 May and 15 June monetary policy meetings, likely implying a terminal deposit facility rate of at least 3.5%.

### UK: Skirting recession while inflation struggles to fall

The United Kingdom narrowly avoided a recession in 4Q-22, with GDP expanding by 0.1% QQ after a flat reading in 3Q-22. Yet, the UK trails behind most developed economies for its recovery with real GDP still 0.6% below its prepandemic level, a combination of much higher-than-expected inflation, earlier monetary policy tightening and adverse fiscal conditions (**Figure 9**). As the UK is a large importer of energy, elevated commodity prices impacted terms-of-trade significantly in 2022, adversely affecting GDP growth.

After the Bank of England (BoE) increased Bank Rate on 11 occasions (from 0.1% in Dec-21 to <u>4.25% in Mar-23</u>), the UK housing and mortgage markets have been hit hard. Yet, mortgage approvals rose from 39.6k in January to 43.5k in February, the first increase since August 2022, pointing to a potential stabilisation in the UK housing market in coming months/quarters.



Source: Eurostat, UK Office for National Statistics, US Labour office, Bloomberg and Citi Global Wealth Investments, as of April 4, 2023.

Since 4Q-22, consumers and businesses have been feeling less pessimistic despite inflation remaining close to record highs at 10.4% YY in February. Therefore, if UK headline and core inflation remain elevated in April and May, we would expect the Monetary Policy Committee to hike interest rates once more time in this cycle resulting in a terminal Bank Rate of 4.5%. We see a clear risk that the Bank of England might have to keep interest rates stable for longer than the indicative market pricing of a small rate cut by year-end (**Figure 10**).

## Strategy

Year-to-date European equities are continuing to outperform most developed markets when measured in both local currency and dollar (**Figure 11**). Against a backdrop of positive data surprises, the euro strengthened versus the dollar and was relatively stable against the pound and Swiss Franc.

The failure of Silicon Valley Bank (SVB) in the US had negative repercussions for European markets, triggering some meaningful divergence between the Stoxx 50 index and some of its sub-sectors, with European financials falling by 6% in March (**Figure 12**). Banks, which account for around 50% of the European financial equity index compared to 30% for insurance and 21% for diversified financials, felt the brunt of the sell-off. Insurance and diversified financial sectors also sold off but to a lesser extent.

Figure 12: Ra	ite hikina cvcle	coming to an end

	1M	YTD	1M	YTD
		al (%)	US	D (%)
Equity indices				
Stoxx 50	1.8	13.7	4.3	15.4
FTSE 100 DAX	-3.1 1.7	2.4	-1.1	4.5 13.9
CAC 40	0.7	13.1	3.2	14.8
Swiss	0.1	3.5	2.6	4.4
S&P 500	3.7	7.5	3.7	7.5
MSCI World	3.1	7.3	3.1	7.3
FX		_		
EURUSD	2.5	1.3		
EURCHF	-0.4	0.3	-	
EURGBP	-0.1	-0.7	-	
GBPUSD	2.6	2.1	-	
CHFUSD	2.9	1.0		

Source: Bloomberg and Citi Global Wealth Investments, as of March 31, 2023. Returns are in USD terms. Indices are unmanaged. An investor cannot invest directly in an index. They are shown for illustrative purposes only and do not represent the performance of any specific investment. Past performance is no guarantee of future results. Real results may vary.

#### **Fundamentals**

Despite some fragilities in some parts of the global banking system, we do not believe that systemic risk will arise in the European banking system. While financials could remain under pressure if concerns related to liquidity and/or solvency persist, the downside for large cap equity financials should nevertheless remain limited, due to the implementation of stringent EU banking regulation since the Global Financial Crisis. However, we do see potential consequences arising for smaller, including mid-tier banks, which could suffer from bouts of deposit flight.

Fundamentals remain strong for the European Financials sector. In fact, Financials consensus earnings per share (EPS) estimates have notably been revised up since the end of 2022, boosted by the higher interest rate environment in response to central bank actions. For 2023, consensus EPS expectations have been revised upwards meaningfully to around 30.3% YY for European financials (**Figure 13**) up from 14.3% YY in December 2022, whereas the overall Europe index only stands at 1.3% YY compared to -0.1% YY last December.

Figure 13: European Sector EPS YY growth (%	Figure	13: European	Sector EPS	YY growth (%)
---	--------	--------------	------------	---------------

	Wgt	EPS YoY	% (31 N	lar 22)	EPS YoY	% (30 C	)ec 22)
	%	22E	23E	24E	22E	23E	24E
Europe	100	16.3	1.3	8.1	20.5	-0.1	6.5
Energy	6.6	142.4	-23.5	-7.7	143.8	-14.3	-14.3
Materials	7.4	6.6	-22.7	2.6	10.5	-23.5	2.4
Industrials	14.3	18.1	-0.7	11.3	20.5	-2.9	8.8
Consumer Disc.	10.2	12.1	4.9	11.6	20.3	-5.1	10.5
Consumer Staples	13.1	12.2	4.3	9.3	11.0	7.4	9.4
Health Care	16.2	8.4	5.3	12.5	11.1	7.0	11.9
Financials	16.5	-13.4	30.3	11.0	-3.6	14.3	12.1
IT	7.0	3.8	14.8	15.8	4.4	15.7	15.7
Communication Services	3.3	38.7	4.3	10.1	38.7	5.0	10.6
Utilities	4.4	28.0	-3.6	4.8	11.4	10.8	4.9
Real Estate	0.9	-16.7	-38.0	38.4	-8.1	-18.8	6.4

Sources: Citi Research, Worldscope, MSCI, Factset. Data as of 31 Mar 2023. Blue means the – the largest negative double digit negative EPS readings for this year. Gold means – sectors we looking to favour this year. Note: The above data are compiled based on companies in MSCI AC World Index. The market capitalization for regions, markets and sectors are free-float adjusted. P/E, EPS Growth, P/B, Dividend Yield and ROE are aggregated from Factset consensus estimates (calendarized to December year end) with current prices.. Past performance is no guarantee of future returns. Real results may vary. Indices are unmanaged. An investor cannot invest directly in an index. They are shown for illustrative purposes only and do not represent the performance of any specific investment. Past performance is no guarantee of future results may vary. Indices are unmanaged. An investor cannot invest directly in an index. They are shown for illustrative purposes only and do not represent the performance of any specific investment. Past performance is no guarantee of any specific investment. Past performance is no guarantee of any specific investment. Past performance is no guarantee of any specific investment. Past performance is no guarantee of any specific investment. Past performance is no guarantee of any specific investment. Past performance is no guarantee of future results. Real results may vary.

Note that as shown on Figure 14 and 15, the financial sector and the banking sub-sector have seen net positive EPS revisions in March despite the banking market turmoil of the past few weeks.

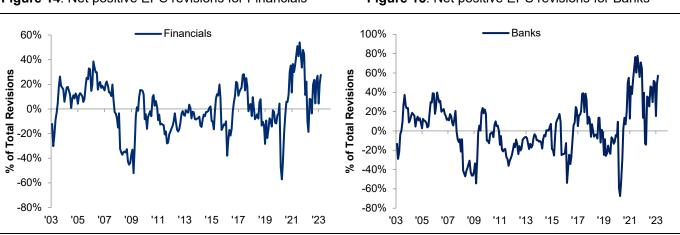


Figure 14: Net positive EPS revisions for Financials

Figure 15: Net positive EPS revisions for Banks

Source: FactSet and Citi Global Wealth Investments, as of March 31, 2023. Past performance is no guarantee of future results. Real results may vary.

Although we have argued that European banking system is in relatively good health on many important metrics such as deposit flows, capital and liquidity ratios, and the outlook for earnings appears more favourable, questions remain about the risk exposure of EU banks to the commercial real estate (CRE) market. According to the European Systemic Risk board (ESRB) report<sup>1</sup>, most European countries recorded an increase in CRE loans in 2021 when compared to 2020.

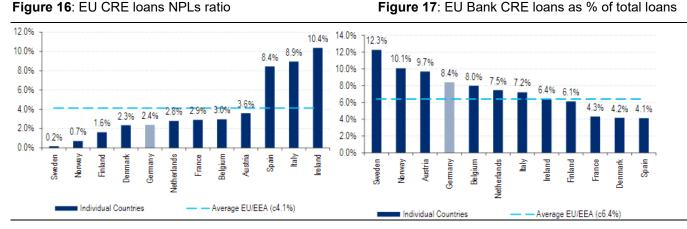
<sup>&</sup>lt;sup>1</sup> European Systemic Risk Board (ESRB) Risk Dashboard, November 2022 (Issue 42)

The European Banking Authority (EBA) shows that European banks 'CRE loans NPL ratio is on average around 4% (**Figure 16**), but there is significant dispersion around the mean, with much higher levels in the euro area periphery.

Given the likelihood of a further increase in interest rates during the spring of 2023 (as we expect the ECB could increase its main policy rate by a total of 50bp to 3.5%), there could be some upward pressure on NPL ratios across the board, even if a European recession can be avoided.

On balance, European banks' CRE exposure looks manageable, averaging 6.4% as a percentage of total loans (**Figure 17**). Interestingly, lending to the CRE sector is much lower than the average in Spain for example, whereas countries in Northern Europe such as Sweden and Germany for instance have much greater exposure.

As a result, even if NPLs were to increase from record lows, and affect regional banking markets where the CRE exposure as a percentage of total loans is high, we believe that the MSCI European Banking Index will not be strongly affected. This is because of the relatively high share of UK banks (31.1%), French banks (13.2%) and others (18.1%), including Germany.



Source: Bloomberg and Citi Global Wealth Investments, as of March 31, 2023. Past performance is no guarantee of future results. Real results may vary.

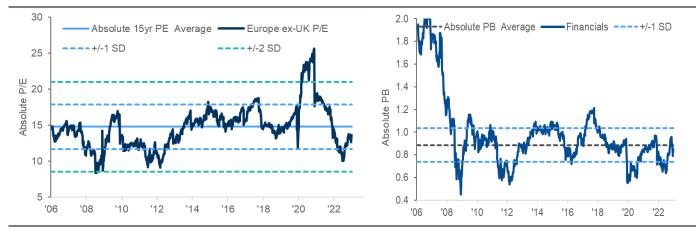
#### Valuations

Valuation in Europe ex-UK have been cheap since February 2022 (**Figure 18**). Over the course of 2023, we think that European ex-UK equities are likely to see multiple expansion. On an absolute basis European ex-UK P/E has rebounded off its 10-year low in late September and is now closer to its fair-value, even if it derated slightly in recent weeks due to the banking market turmoil.

Absolute valuations for EU financials and banks sectors have significantly de-rated over the past month in response to growing concerns about financial institutions on both sides of the Atlantic (**Figure 19**).



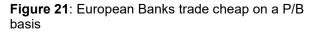
Figure 19: Financials PB de-rate slightly



Source: Bloomberg and Citi Global Wealth Investments, as of March 31, 2023. Indices are unmanaged. An investor cannot invest directly in an index. They are shown for illustrative purposes only and do not represent the performance of any specific investment. Past performance is no guarantee of future results. Real results may vary.

Even on a relative basis, European financial and bank equities have de-rated relative to the broad European index (**Figure 20 and 21**). Despite the current cheapness, we do not think that these are compelling entry points. Given the volatility and uncertainty surrounding financial sector names and in particular banks we would rather stay cautious as sentiment remain fragile and unexpected deposit outflows could lead to more underperformance in the short term. Although large cap European financials/banks equities should enjoy better fundamentals, they too could be victims of sudden shift in sentiment. With time, investors might be more relaxed about some stability in deposits and the ability of institutions to navigate the higher interest rate environment. This ought to be positive in the medium term. For now, we are comfortable with our neutral on European financial sector and banks.







Source: Bloomberg and Citi Global Wealth Investments, as of March 31, 2023. Indices are unmanaged. An investor cannot invest directly in an index. They are shown for illustrative purposes only and do not represent the performance of any specific investment. Past performance is no guarantee of future results. Real results may vary.

#### Disclosures

In any instance where distribution of this communication ("Communication") is subject to the rules of the US Commodity Futures Trading Commission ("CFTC"), this communication constitutes an invitation to consider entering into a derivatives transaction under US CFTC Regulations §§ 1.71 and 23.605, where applicable, but is not a binding offer to buy/sell any financial instrument.

This Communication is prepared by Citi Global Wealth Investments ("CGWI") which is comprised of the Investments and Capital Markets capabilities of Citi Private Bank, Citi Global Wealth at Work, Citi Personal Wealth Management and International Personal Bank U.S.

Citi Private Bank, Citi Global Wealth at Work, Citi Personal Wealth Management are businesses of Citigroup Inc. ("Citigroup"), which provide clients access to a broad array of products and services available through bank and non-bank affiliates of Citigroup. Not all products and services are provided by all affiliates or are available at all locations. In the U.S., investment products and services are provided by Citigroup Global Markets Inc. ("CGMI"), member FINRA and SIPC, Citi Private Advisory, LLC ("CPA"), member FINRA and SIPC, and Citi Global Alternatives, LLC ("CGA"). CPA acts as distributor of certain alternative investment products to certain eligible clients' segments. CGMI accounts are carried by Pershing LLC, member FINRA, NYSE, SIPC. Investment management services (including portfolio management) are available through CGMI, CGA, Citibank, N.A. and other affiliated advisory businesses. Insurance is offered by Citi Personal Wealth Management through Citigroup Life Agency LLC ("CLA"). In California, CLA does business as Citigroup Life Insurance Agency, LLC (license number 0G56746). CGMI, CPA, CGA, CLA and Citibank, N.A. are affiliated companies under the common control of Citigroup.

Outside the U.S., investment products and services are provided by other Citigroup affiliates. Investment Management services (including portfolio management) are available through CGMI, CGA, Citibank, N.A. and other affiliated advisory businesses. These Citigroup affiliates, including CGA, will be compensated for the respective investment management, advisory, administrative, distribution and placement services they may provide.

International Personal Bank U.S. ("IPB U.S.") is a business of Citigroup which provides its clients access to a broad array of products and services available through Citigroup, its bank and non-bank affiliates worldwide (collectively, "Citi"). Through IPB U.S. prospects and clients have access to the Citigold® Private Client International, Citigold® International, International Personal, Citi Global Executive Preferred, and Citi Global Executive Account Packages. Investment products and services are made available through Citi Personal Investments International ("CPII"), a business of Citigroup which offers securities through CGMI, member FINRA and SIPC, an investment advisor and broker–dealer registered with the Securities and Exchange Commission CGMI and investment accounts are carried by Pershing LLC, member FINRA, NYSE, and SIPC. Insurance is offered by CPII through CLA. In California, CLA does business as Citigroup Life Insurance Agency, LLC (license number 0G56746). Citibank, N.A., CGMI and CLA are affiliated companies under common control of Citigroup Inc.

CGWI personnel are not research analysts, and the information in this Communication is not intended to constitute "research", as that term is defined by applicable regulations. Unless otherwise indicated, any reference to a research report or research recommendation is not intended to represent the whole report and is not in itself considered a recommendation or research report.

This Communication is provided for information and discussion purposes only, at the recipient's request. The recipient should notify CGWI immediately should it at any time wish to cease being provided with such information. Unless otherwise indicated, (i) it does not constitute an offer or recommendation to purchase or sell any security, financial instrument or other product or service, or to attract any funding or deposits, and (ii) it does not constitute a solicitation if it is not subject to the rules of the CFTC (but see discussion above regarding communication subject to CFTC rules) and (iii) it is not intended as an official confirmation of any transaction.

Unless otherwise expressly indicated, this Communication does not take into account the investment objectives, risk profile or financial situation of any particular person and as such, investments mentioned in this document may not be suitable for all investors. Citi is not acting as an investment or other advisor, fiduciary or agent. The information contained herein is not intended to be an exhaustive discussion of the strategies or concepts mentioned herein or tax or legal advice. Recipients of this Communication should obtain advice based on their own individual circumstances from their own tax, financial, legal, and other advisors about the risks and merits of any transaction before making an investment decision, and only make such decisions on the basis of their own objectives, experience, risk profile and resources.

The information contained in this Communication is based on generally available information and, although obtained from sources believed by Citi to be reliable, its accuracy and completeness cannot be assured, and such information may be incomplete or condensed. Any assumptions or information contained in this Communication constitute a judgment only as of the date of this document or on any specified dates and is subject to change without notice. Insofar as this Communication may contain historical and forward-looking information, past performance is neither a guarantee nor an indication of future results, and future results may not meet expectations due to a variety of economic, market and other factors. Further, any projections of potential risk or return are illustrative and should not be taken as limitations of the maximum possible loss or gain. Any prices, values or estimates provided in this Communication (other than those that are identified as being historical) are indicative only, may change without notice and do not represent firm quotes as to either price or size, nor reflect the value Citi may assign a security in its inventory. Forward looking information does not indicate a level at which Citi is prepared to do a trade and may not account for all relevant assumptions and future conditions. Actual conditions may vary substantially from estimates which could have a negative impact on the value of an instrument.

Views, opinions and estimates expressed herein may differ from the opinions expressed by other Citi businesses or affiliates and are not intended to be a forecast of future events, a guarantee of future results, or investment advice, and are subject to change without notice based on market and other conditions. Citi is under no duty to update this document and accepts no liability for any loss (whether direct, indirect or consequential) that may arise from any use of the information contained in or derived from this Communication.

Investments in financial instruments or other products carry significant risk, including the possible loss of the principal amount invested. Financial instruments or other products denominated in a foreign currency are subject to exchange rate fluctuations, which may have an adverse effect on the price or value of an investment in such products. This Communication does not purport to identify all risks or material considerations which may be associated with entering into any transaction.

Structured products can be highly illiquid and are not suitable for all investors. Additional information can be found in the disclosure documents of the issuer for each respective structured product described herein. Investing in structured products is intended only for experienced and sophisticated investors who are willing and able to bear the high economic risks of such an investment. Investors should carefully review and consider potential risks before investing.

OTC derivative transactions involve risk and are not suitable for all investors. Investment products are not insured, carry no bank or government guarantee and may lose value. Before entering into these transactions, you should: (i) ensure that you have obtained and considered relevant information from independent reliable sources concerning the financial, economic and political conditions of the relevant markets; (ii) determine that you have the necessary knowledge, sophistication and experience in financial, business and investment matters to be able to evaluate the risks involved, and that you are financially able to bear such risks; and (iii) determine, having considered the foregoing points, that capital markets transactions are suitable and appropriate for your financial, tax, business and investment objectives.

This material may mention options regulated by the US Securities and Exchange Commission. Before buying or selling options you should obtain and review the current version of the <u>Options Clearing Corporation booklet</u>, Characteristics and Risks of Standardized Options. A copy of the booklet can be obtained upon request from Citigroup Global Markets Inc., 390 Greenwich Street, 3rd Floor, New York, NY 10013.

If you buy options, the maximum loss is the premium. If you sell put options, the risk is the entire notional below the strike. If you sell call options, the risk is unlimited. The actual profit or loss from any trade will depend on the price at which the trades are executed. The prices used herein are historical and may not be available when you order is entered. Commissions and other transaction costs are not considered in these examples. Option trades in general and these trades in particular may not be appropriate for every investor. Unless noted otherwise, the source of all graphs and tables in this report is Citi. Because of the importance of tax considerations to all option transactions, the investor considering options should consult with his/her tax advisor as to how their tax situation is affected by the outcome of contemplated options transactions.

None of the financial instruments or other products mentioned in this Communication (unless expressly stated otherwise) is (i) insured by the Federal Deposit Insurance Corporation or any other governmental authority, or (ii) deposits or other obligations of, or guaranteed by Citi or any other insured depository institution.

Citi often acts as an issuer of financial instruments and other products, acts as a market maker and trades as principal in many different financial instruments and other products, and can be expected to perform or seek to perform investment banking and other services for the issuer of such financial instruments or other products. The author of this Communication may have discussed the information contained therein with others within or outside Citi, and the author and/or such other Citi personnel may have already acted on the basis of this information (including by trading for Citi's proprietary accounts or communicating the information contained herein to other customers of Citi). Citi, Citi's personnel (including those with whom the author may have consulted in the preparation of this communication), and other customers of Citi may be long or short the financial instruments or other products referred to in this Communication, may have acquired such positions at prices and market conditions that are no longer available, and may have interests different from or adverse to your interests.

IRS Circular 230 Disclosure: Citi and its employees are not in the business of providing, and do not provide, tax or legal advice to any taxpayer outside Citi. Any statement in this Communication regarding tax matters is not intended or written to be used, and cannot be used or relied upon, by any taxpayer for the purpose of avoiding tax penalties. Any such taxpayer should seek advice based on the taxpayer's particular circumstances from an independent tax advisor.

Neither Citi nor any of its affiliates can accept responsibility for the tax treatment of any investment product, whether or not the investment is purchased by a trust or company administered by an affiliate of Citi. Citi assumes that, before making any commitment to invest, the investor and (where applicable, its beneficial owners) have taken whatever tax, legal or other advice the investor/beneficial owners consider necessary and have arranged to account for any tax lawfully due on the income or gains arising from any investment product provided by Citi.

This Communication is for the sole and exclusive use of the intended recipients and may contain information proprietary to Citi which may not be reproduced or circulated in whole or in part without Citi's prior consent. The manner of circulation and distribution may be restricted by law or regulation in certain countries. Persons who come into possession of this document are required to inform themselves of, and to observe such restrictions. Citi accepts no liability whatsoever for the actions of third parties in this respect. Any unauthorized use, duplication, or disclosure of this document is prohibited by law and may result in prosecution.

Other businesses within Citigroup Inc. and affiliates of Citigroup Inc. may give advice, make recommendations, and take action in the interest of their clients, or for their own accounts, that may differ from the views expressed in this document. All expressions of opinion are current as of the date of this document and are subject to change without notice. Citigroup Inc. is not obligated to provide updates or changes to the information contained in this document.

The expressions of opinion are not intended to be a forecast of future events or a guarantee of future results. Past performance is not a guarantee of future results. Real results may vary.

Although information in this document has been obtained from sources believed to be reliable, Citigroup Inc. and its affiliates do not guarantee its accuracy or completeness and accept no liability for any direct or consequential losses arising from its use. Throughout this publication where charts indicate that a third party (parties) is the source, please note that the attributed may refer to the raw data received from such parties. No part of this document may be copied, photocopied or duplicated in any form or by any means, or distributed to any person that is not an employee, officer, director, or authorized agent of the recipient without Citigroup Inc.'s prior written consent.

Citigroup Inc. may act as principal for its own account or as agent for another person in connection with transactions placed by Citigroup Inc. for its clients involving securities that are the subject of this document or future editions of the document.

Bonds are affected by a number of risks, including fluctuations in interest rates, credit risk and prepayment risk. In general, as prevailing interest rates rise, fixed income securities prices will fall. Bonds face credit risk if a decline in an issuer's credit rating, or creditworthiness, causes a bond's price to decline. High yield bonds are subject to additional risks such as increased risk of default and greater volatility because of the lower credit quality of the issues. Finally, bonds can be subject to prepayment risk. When interest rates fall, an issuer may choose to borrow money at a lower interest rate, while paying off its previously issued bonds. As a consequence, underlying bonds will lose the interest payments from the investment and will be forced to reinvest in a market where prevailing interest rates are lower than when the initial investment was made.

#### Bond rating equivalence

Alpha and/or numeric symbols used to give indications of relative credit quality. In the municipal market, these designations are published by the rating services. Internal ratings are also used by other market participants to indicate credit quality.

Bond credit quality ratings	Rating agencies				
Credit risk	Moody's <sup>1</sup>	Standard and Poor's <sup>2</sup>	Fitch Ratings <sup>2</sup>		
Investment Grade					
Highest quality	Aaa	AAA	AAA		
High quality (very strong)	Aa	AA	AA		
Upper medium grade (Strong)	А	А	А		
Medium grade	Baa	BBB	BBB		
Not Investment Grade					
Lower medium grade (somewhat speculative)	Ba	BB	BB		
Low grade (speculative)	В	В	В		
Poor quality (may default)	Caa	CCC	ССС		
Most speculative	Ca	CC	СС		
No interest being paid or bankruptcy petition filed	С	D	С		
In default	С	D	D		

The ratings from Aa to Ca by Moody's may be modified by the addition of a 1, 2, or 3 to show relative standing within the category.
The ratings from AA to CC by Standard and Poor's and Fitch Ratings may be modified by the addition of a plus or a minus to show relative standing within the category.

(MLP's) - Energy Related MLPs May Exhibit High Volatility. While not historically very volatile, in certain market environments Energy Related MLPS may exhibit high volatility.

Changes in Regulatory or Tax Treatment of Energy Related MLPs. If the IRS changes the current tax treatment of the master limited partnerships included in the Basket of Energy Related MLPs thereby subjecting them to higher rates of taxation, or if other regulatory authorities enact regulations which negatively affect the ability of the master limited partnerships to generate income or distribute dividends to holders of common units, the return on the Notes, if any, could be dramatically reduced. Investment in a basket of Energy Related MLPs may expose the investor to concentration risk due to industry, geographical, political, and regulatory concentration.

Mortgage-backed securities ("MBS"), which include collateralized mortgage obligations ("CMOs"), also referred to as real estate mortgage investment conduits ("REMICs"), may not be suitable for all investors. There is the possibility of early return of principal due to mortgage prepayments, which can reduce expected yield and result in reinvestment risk. Conversely, return of principal may be slower than initial prepayment speed assumptions, extending the average life of the security up to its listed maturity date (also referred to as extension risk).

Additionally, the underlying collateral supporting non-Agency MBS may default on principal and interest payments. In certain cases, this could cause the income stream of the security to decline and result in loss of principal. Further, an insufficient level of credit support may

result in a downgrade of a mortgage bond's credit rating and lead to a higher probability of principal loss and increased price volatility. Investments in subordinated MBS involve greater credit risk of default than the senior classes of the same issue. Default risk may be pronounced in cases where the MBS security is secured by, or evidencing an interest in, a relatively small or less diverse pool of underlying mortgage loans.

MBS are also sensitive to interest rate changes which can negatively impact the market value of the security. During times of heightened volatility, MBS can experience greater levels of illiquidity and larger price movements. Price volatility may also occur from other factors including, but not limited to, prepayments, future prepayment expectations, credit concerns, underlying collateral performance and technical changes in the market.

Alternative investments referenced in this report are speculative and entail significant risks that can include losses due to leveraging or other speculative investment practices, lack of liquidity, volatility of returns, restrictions on transferring interests in the fund, potential lack of diversification, absence of information regarding valuations and pricing, complex tax structures and delays in tax reporting, less regulation and higher fees than mutual funds and advisor risk.

Asset allocation does not assure a profit or protect against a loss in declining financial markets.

The indexes are unmanaged. An investor cannot invest directly in an index. They are shown for illustrative purposes only and do not represent the performance of any specific investment. Index returns do not include any expenses, fees or sales charges, which would lower performance.

Past performance is no guarantee of future results.

International investing entails greater risk, as well as greater potential rewards compared to US investing. These risks include political and economic uncertainties of foreign countries as well as the risk of currency fluctuations. These risks are magnified in countries with emerging markets, since these countries may have relatively unstable governments and less established markets and economics.

Investing in smaller companies involves greater risks not associated with investing in more established companies, such as business risk, significant stock price fluctuations and illiquidity.

Factors affecting commodities generally, index components composed of futures contracts on nickel or copper, which are industrial metals, may be subject to a number of additional factors specific to industrial metals that might cause price volatility. These include changes in the level of industrial activity using industrial metals (including the availability of substitutes such as manmade or synthetic substitutes); disruptions in the supply chain, from mining to storage to smelting or refining; adjustments to inventory; variations in production costs, including storage, labor and energy costs; costs associated with regulatory compliance, including environmental regulations; and changes in industrial, government and consumer demand, both in individual consuming nations and internationally. Index components concentrated in futures contracts on agricultural products, including grains, may be subject to a number of additional factors specific to agricultural products that might cause price volatility. These include weather conditions, including floods, drought and freezing conditions; changes in government policies; planting decisions; and changes in demand for agricultural products, both with end users and as inputs into various industries.

The information contained herein is not intended to be an exhaustive discussion of the strategies or concepts mentioned herein or tax or legal advice. Readers interested in the strategies or concepts should consult their tax, legal, or other advisors, as appropriate.

Diversification does not guarantee a profit or protect against loss. Different asset classes present different risks.

Citibank, N.A., Hong Kong / Singapore organized under the laws of U.S.A. with limited liability. This communication is distributed in Hong Kong by Citi Private Bank operating through Citibank N.A., Hong Kong Branch, which is registered in Hong Kong with the Securities and Futures Commission for Type 1 (dealing in securities), Type 4 (advising on securities), Type 6 (advising on corporate finance) and Type 9 (asset management) regulated activities with CE No: (AAP937) or in Singapore by Citi Private Bank operating through Citibank, N.A., Singapore Branch which is regulated by the Monetary Authority of Singapore. Any questions in connection with the contents in this communication should be directed to registered or licensed representatives of the relevant aforementioned entity. The contents of this communication have not been reviewed by any regulatory authority in Hong Kong or any regulatory authority in Singapore. This communication contains confidential and proprietary information and is intended only for recipient in accordance with accredited investors requirements in Singapore (as defined under the Securities and Futures Act (Chapter 289 of Singapore) (the "Act") and professional investors requirements in Hong Kong(as defined under the Hong Kong Securities and Futures Ordinance and its subsidiary legislation). For regulated asset management services, any mandate will be entered into only with Citibank, N.A., Hong Kong Branch and/or Citibank, N.A. Singapore Branch, as applicable. Citibank, N.A., Hong Kong Branch or Citibank, N.A., Singapore Branch may sub-delegate all or part of its mandate to another Citigroup affiliate or other branch of Citibank, N.A. Any references to named portfolio managers are for your information only, and this communication shall not be construed to be an offer to enter into any portfolio management mandate with any other Citigroup affiliate or other branch of Citibank, N.A. and, at no time will any other Citigroup affiliate or other branch of Citibank, N.A. or any other Citigroup affiliate enter into a mandate relating to the above portfolio with you. To the extent this communication is provided to clients who are booked and/or managed in Hong Kong: No other statement(s) in this communication shall operate to remove, exclude or restrict any of your rights or obligations of Citibank under applicable laws and regulations. Citibank, N.A., Hong Kong Branch does not

intend to rely on any provisions herein which are inconsistent with its obligations under the Code of Conduct for Persons Licensed by or Registered with the Securities and Futures Commission, or which mis-describes the actual services to be provided to you.

Citibank, N.A. is incorporated in the United States of America and its principal regulators are the US Office of the Comptroller of Currency and Federal Reserve under US laws, which differ from Australian laws. Citibank, N.A. does not hold an Australian Financial Services License under the Corporations Act 2001 as it enjoys the benefit of an exemption under ASIC Class Order CO 03/1101 (remade as ASIC Corporations (Repeal and Transitional) Instrument 2016/396 and extended by ASIC Corporations (Amendment) Instrument 2022/623).

In the United Kingdom, Citibank N.A., London Branch (registered branch number BR001018), Citigroup Centre, Canada Square, Canary Wharf, London, E14 5LB, is authorized and regulated by the Office of the Comptroller of the Currency (USA) and authorized by the Prudential Regulation Authority. Subject to regulation by the Financial Conduct Authority and limited regulation by the Prudential Regulation Authority. Details about the extent of our regulation by the Prudential Regulation Authority are available from us on request. The contact number for Citibank N.A., London Branch is +44 (0)20 7508 8000.

Citibank Europe plc (UK Branch) is a branch of Citibank Europe plc, which is authorised and regulated by the Central Bank of Ireland and the European Central Bank. Authorised by the Prudential Regulation Authority. Subject to regulation by the Financial Conduct Authority and limited regulation by the Prudential Regulation Authority. Details about the extent of our regulation by the Prudential Regulation Authority are available from us on request. Citibank Europe plc, UK Branch is registered as a branch in the register of companies for England and Wales with registered branch number BR017844. Its registered address is Citigroup Centre, Canada Square, Canary Wharf, London E14 5LB. VAT No.: GB 429 6256 29. Citibank Europe plc is registered in Ireland with number 132781, with its registered office at 1 North Wall Quay, Dublin 1. Citibank Europe plc is regulated by the Central Bank of Ireland. Ultimately owned by Citigroup Inc., New York, USA.

Citibank Europe plc, Luxembourg Branch, registered with the Luxembourg Trade and Companies Register under number B 200204, is a branch of Citibank Europe plc. It is subject to the joint supervision of the European Central bank and the Central Bank of Ireland. It is furthermore subject to limited regulation by the Commission de Surveillance du Secteur Financier (the CSSF) in its role as host Member State authority and registered with the CSSF under number B00000395. Its business office is at 31, Z.A. Bourmicht, 8070 Bertrange, Grand Duchy of Luxembourg. Citibank Europe plc is registered in Ireland with company registration number 132781. It is regulated by the Central Bank of Ireland under the reference number C26553 and supervised by the European Central Bank. Its registered office is at 1 North Wall Quay, Dublin 1, Ireland.

This document is communicated by Citibank (Switzerland) AG, which has its registered address at Hardstrasse 201, 8005 Zurich, Citibank N.A., Zurich Branch, which has its registered address at Hardstrasse 201, 8005 Zurich, or Citibank N.A., Geneva Branch, which has its registered address at 2, Quai de la Poste, 1204 Geneva. Citibank (Switzerland) AG and Citibank, N.A., Zurich and Geneva Branches are authorised and supervised by the Swiss Financial Supervisory Authority (FINMA).

In Jersey, this document is communicated by Citibank N.A., Jersey Branch which has its registered address at PO Box 104, 38 Esplanade, St Helier, Jersey JE4 8QB. Citibank N.A., Jersey Branch is regulated by the Jersey Financial Services Commission. Citibank N.A. Jersey Branch is a participant in the Jersey Bank Depositors Compensation Scheme. The Scheme offers protection for eligible deposits of up to £50,000. The maximum total amount of compensation is capped at £100,000,000 in any 5-year period. Full details of the Scheme and banking groups covered are available on the States of Jersey website <u>www.gov.je/dcs</u>, or on request.

In Canada, Citi Private Bank is a division of Citibank Canada, a Schedule II Canadian chartered bank. References herein to Citi Private Bank and its activities in Canada relate solely to Citibank Canada and do not refer to any affiliates or subsidiaries of Citibank Canada operating in Canada. Certain investment products are made available through Citibank Canada Investment Funds Limited ("CCIFL"), a wholly owned subsidiary of Citibank Canada. Investment Products are subject to investment risk, including possible loss of principal amount invested. Investment Products are not insured by the CDIC, FDIC or depository insurance regime of any jurisdiction and are not guaranteed by Citigroup or any affiliate thereof.

This document is for information purposes only and does not constitute an offer to sell or a solicitation of an offer to buy any securities to any person in any jurisdiction. The information set out herein may be subject to updating, completion, revision, verification and amendment and such information may change materially.

Citigroup, its affiliates and any of the officers, directors, employees, representatives or agents shall not be held liable for any direct, indirect, incidental, special, or consequential damages, including loss of profits, arising out of the use of information contained herein, including through errors whether caused by negligence or otherwise.

CCIFL is not currently a member and does not intend to become a member of the Mutual Fund Dealers Association of Canada ("MFDA"); consequently, clients of CCIFL will not have available to them investor protection benefits that would otherwise derive from membership of CCIFL in the MFDA, including coverage under any investor protection plan for clients of members of the MFDA.

Global Consumer Bank (Asia Pacific and EMEA):

"Citi analysts" refer to investment professionals within Citi Research ("CR"), Citi Global Markets Inc. ("CGMI"), Citi Global Wealth Investments ("CGWI") and voting members of the Citi Global Investment Committee. Citibank N.A. and its affiliates / subsidiaries provide no independent research or analysis in the substance or preparation of this document.

The information in this document has been obtained from reports issued by CGMI and CGWI. Such information is based on sources CGMI and CGWI believe to be reliable. CGMI and CGWI, however, do not guarantee its accuracy and it may be incomplete or condensed. All opinions and estimates constitute CGMI and CGWI's judgment as of the date of the report and are subject to change without notice. This document is for general information purposes only and is not intended as a recommendation or an offer or solicitation for the purchase or sale of any security or currency. No part of this document may be reproduced in any manner without the written consent of Citibank N.A. Information in this document has been prepared without taking account of the objectives, financial situation, or needs of any particular investor. Any person considering an investment should consider the appropriateness of the investment having regard to their objectives, financial situation, or needs, and should seek independent advice on the suitability or otherwise of a particular investment. Investments are not deposits, are not obligations of, or guaranteed or insured by Citibank N.A., Citigroup Inc., or any of their affiliates or subsidiaries, or by any local government or insurance agency, and are subject to investment risk, including the possible loss of the principal amount invested. Investors investing in funds denominated in non-local currency should be aware of the risk of exchange rate fluctuations that may cause a loss of principal. Past performance is not indicative of future performance, prices can go up or down. Investment products are not available to US persons. Investors should be aware that it is his/her responsibility to seek legal and/or tax advice regarding the legal and tax consequences of his/her investment transactions. If an investor changes residence, citizenship, nationality, or place of work, it is his/her responsibility to understand how his/her investment transactions are affected by such change and comply with all applicable laws and regulations as and when such becomes applicable. Citibank does not provide legal and/or tax advice and is not responsible for advising an investor on the laws pertaining to his/her transaction.

Citi Research (CR) is a division of Citigroup Global Markets Inc. (the "Firm"), which does and seeks to do business with companies covered in its research reports. As a result, investors should be aware that the Firm may have a conflict of interest that could affect the objectivity of this report. Investors should consider this report as only a single factor in making their investment decision.

For more information, please refer to https://www.citivelocity.com/cvr/eppublic/citi research disclosures.

#### **Market Specific Disclosures**

**Hong Kong:** This This communication is distributed in Hong Kong by Citibank (Hong Kong) Limited ("CHKL") and/or Citibank, N.A., Hong Kong Branch ("CBNA HK", Citibank, N.A. is organized under the laws of U.S.A. with limited liability). CHKL and CBNA HK provide no independent research or analysis in the substance or preparation of this communication. Although information in this communication has been obtained from sources believed to be reliable, CHKL and CBNA HK do not guarantee its accuracy or completeness and accept no liability for any direct or consequential losses arising from its use.

This communication is for general information only, is not intended as a recommendation or an offer or solicitation for the purchase or sale of any products or services and should not be relied upon as financial advice. The information herein has not taken account of the objectives, financial situation or needs of any particular investor. Any person considering an investment should consider the suitability of the investment having regard to their objectives, financial situation and needs, and should seek independent advice before making an investment decision. You should obtain and consider the relevant product terms and conditions and risk disclosure statement, and consider if it's suitable for your objectives, financial situation or needs before making any investment decision. Investors are advised to obtain independent legal, financial and taxation advice prior to investing. Investments are not deposits, are not protected by the Deposit Protection Scheme in Hong Kong and are subject to investment risk including the possible loss of the principal amount invested.

This communication does not constitute the distribution of any information in any jurisdiction in which it is unlawful to distribute such information to any person in such jurisdiction.

CHKL does not provide discretionary portfolio management services.

**Singapore:** This communication is distributed in Singapore by Citibank Singapore Limited ("CSL") to selected Citigold/Citigold Private Clients. CSL provides no independent research or analysis of the substance or in preparation of this communication. Please contact your Citigold/Citigold Private Client Relationship Manager in CSL if you have any queries on or any matters arising from or in connection with this communication. Investment products are not insured under the provisions of the Deposit Insurance and Policy Owners' Protection Schemes Act of Singapore and are not eligible for deposit insurance coverage under the Deposit Insurance Scheme.

This communication is for general information only and should not be relied upon as financial advice. The information herein has no regard to the specific objectives, financial situation and particular needs of any specific person and is not intended to be an exhaustive discussion of the strategies or concepts mentioned herein or tax or legal advice. Any person interested in the strategies or concepts mentioned herein should consult their independent tax, legal, financial or other advisors, as appropriate. This communication does not constitute the distribution of any information or the making of any offer or solicitation by anyone in any jurisdiction in which such distribution or offer is not authorized or to any person to whom it is unlawful to distribute such information or make any offer or solicitation.

Before making any investment, each investor must obtain the investment offering materials, which include a description of the risks, fees and expenses and the performance history, if any, which may be considered in connection with making an investment decision. Interested investors should seek the advice of their financial adviser about the issues discussed herein as appropriate. Should investors choose not to seek such advice, they should carefully consider the risks associated with the investment and make a determination based upon the investor's own particular circumstances, that the investment is consistent with the investor's investment objectives and assess whether the investment product is suitable for themselves. Although information in this document has been obtained from sources believed to be reliable, CSL does not guarantee its accuracy or completeness and accept no liability for any direct or consequential losses arising from its use.

CSL does not provide discretionary portfolio management services

Bahrain: IN BAHRAIN, CITI PRIVATE BANK OPERATES UNDER SPECIFIC APPROVAL ISSUED ON THE BASIS OF CITIBANK, N.A., BAHRAIN BRANCH'S BANKING LICENSE

Marketing and distribution of Investment Funds to clients in Bahrain requires Notification to the Central Bank of Bahrain and will be limited to UHNWI as defined below. Minimum investment subscription criteria will apply for products for all subscriptions for Bahrain domiciled clients.

Ultra-high net worth investors are:

(a) Individuals who have a minimum net worth (or joint net worth with their spouse) of USD 25 million or more;

(b) Companies, partnerships, trusts or other commercial undertakings, which have financial assets available for investment of not less than USD 25 million; or

(c) Governments, supranational organisations, central banks or other national monetary authorities, and state organisations whose main activity is to invest in financial instruments (such as state pension funds).

**UAE:** This document is distributed in UAE by Citibank, N.A. UAE. Citibank N.A. UAE is licensed by UAE Securities and Commodities Authority ("SCA") to undertake the financial activity as Promoter under license number 602003.

Citibank N.A. UAE is registered with Central Bank of UAE under license numbers BSD/504/83 for Al Wasl Branch Dubai, 13/184/2019 for Mall of the Emirates Branch Dubai, BSD/2819/9 for Sharjah Branch, and BSD/692/83 for Abu Dhabi Branch.

This is not an official statement of Citigroup Inc. and may not reflect all of your investments with or made through Citibank. For an accurate record of your accounts and transactions, please consult your official statement. Before making any investment, each investor must obtain the investment offering materials, which include a description of the risks, fees and expenses and the performance history, if any, which may be considered in connection with making an investment decision. Each investor should carefully consider the risks associated with the investment and make a determination based upon the investor's own particular circumstances, that the investment is consistent with the investor's investment objectives. At any time, Citigroup companies may compensate affiliates and their representatives for providing products and services to clients.

United Kingdom: This document is distributed in the U.K. by Citibank UK Limited and in Jersey by Citibank N.A., Jersey Branch.

Citibank UK Limited is authorised by the Prudential Regulation Authority and regulated by the Financial Conduct Authority and the Prudential Regulation Authority. Our firm's Financial Services Register number is 805574. Citibank UK Limited is a company limited by shares registered in England and Wales with registered address at Citigroup Centre, Canada Square, Canary Wharf, London E14 5LB, Companies House Registration No. 11283101.

Citibank N.A., Jersey Branch is regulated by the Jersey Financial Services Commission. Citi International Personal Bank is registered in Jersey as a business name of Citibank N.A. The address of Citibank N.A., Jersey Branch is P.O. Box 104, 38 Esplanade, St Helier, Jersey JE4 8QB. Citibank N.A. is incorporated with limited liability in the USA. Head office: 399 Park Avenue, New York, NY 10043, USA.

© All rights reserved Citibank UK Limited and Citibank N.A. (2023).

© 2023 Citigroup Inc. Citi, Citi and Arc Design and other marks used herein are service marks of Citigroup Inc. or its affiliates, used and registered throughout the world.

# INVESTMENT PRODUCTS: NOT FDIC INSURED · NOT CDIC INSURED · NOT GOVERNMENT INSURED · NO BANK GUARANTEE · MAY LOSE VALUE